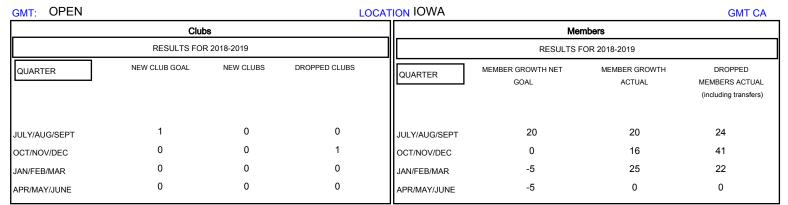
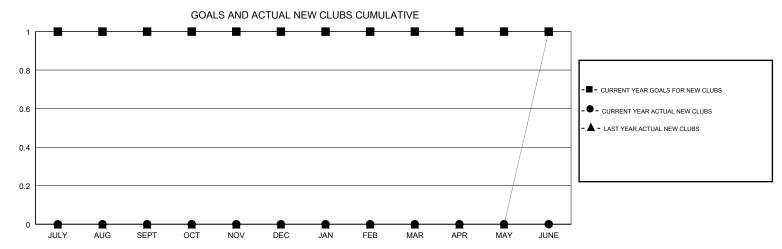


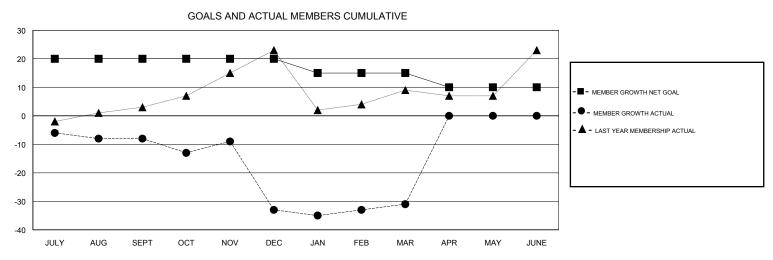
MONTHLY MEMBERSHIP PROGRESS REPORT

District 9 NE

Results as of: 03/31/2019







| DROPPED CLUBS: 1 | | 23 CLUBS OF 46 ADDED 1 OR MORE NEW MEMBERS | GENDER DISTRIBUTION MALE 1,068 (79.46%) FEMALE 276 (20.54%) | | |
|------------------|----|---|---|------------------|-----|
| DROPPED MEMBERS | | | Women Percentage Fisca | l Year Goal: 25% | |
| DECEASED | 17 | CLICK HERE FOR CUMULATIVE MEMBERSHIP DATA | TOTAL FAMILY UNIT MEMBERS | | 148 |
| CLUB CANCELLED | 15 | | FAMILY MEMBERS PAYING HALF DUES | | 75 |
| OTHER | 55 | | | | 75 |
| TOTAL | 87 | | | | |